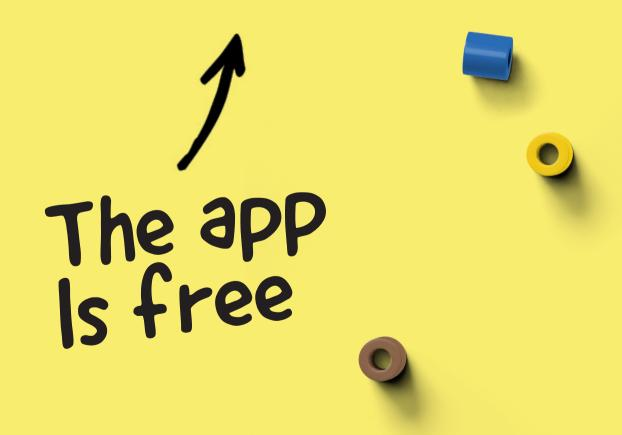




Download the Beady app and create a user account.








Enter your voucher code and assets your motives


You find your patterns in "My patterns"



How the beady pegboards work

Important!
The pegboards
has to say click!











How to iron Your pattern

- 1 Set the iron to cotton (**).
- 2 Put baking paper on top of the pattern.
- Let an adult iron the pattern.
 Iron with light pressure and in circular motions. The pattern is finished when you can clearly see the colors.
- 4 Remove carefully the paper.
- Leave the pattern to cool under a book or other flat surface. Let it rest for a couple of minutes.



Gently press the scraper under the beads. and push forward in small jerks.

Important!

The teeth of the comb, must be between the spikes.

How to find the right HAMA bead color



Did you know that! You can buy HAMA beads directly inside the app?

Here you can see the Beady palette, with HAMA color codes



Put yours beads on the colorfinder and find the right color.

